

MOTOR MOWERS

PowerSafe®







UNIQUE

featuring a high torque reserve, they hold up even under the most

difficult conditions and during prolonged use.

SEVERAL ADVANTAGES MAKE THE FERRARI MOTOR MOWERS POWERSAFE® EXCLUSIVE

 $\mathsf{M} \ \mathsf{A} \ \mathsf{D} \ \mathsf{E} \qquad \mathsf{I} \ \mathsf{N} \qquad \mathsf{I} \ \mathsf{T} \ \mathsf{A} \ \mathsf{L} \ \mathsf{Y}$

SPECIFIC DEVICES

for steering and driving, to help work on steep slopes.

PT0

independent from gearbox with engagement in oil bath.

TRANSMISSION

STAGE V ENGINES

mechanical or hydrostatic for any type of professional use.

POWERSAFE® HYDRAULIC CLUTCH

with multiple discs in oil bath.

GEARBOX

in oil bath, which guarantees long life and reliability.

DRIVER'S POSITION

with adjustable handlebars, mounted on silent-blocks to dampen vibrations

QUICK REVERSER

to change the forwarding direction.

SAFETY DEVICES

complying with the strict applicable regulations.

QUICK HITCHES

for the replacement of the attachments without using any wrench.



PowerSafe®

THE EXCLUSIVE POWERSAFE® CLUTCH WITH MULTIPLE STEEL DISCS IN OIL BATH AND FLANGED DIRECTLY TO THE ENGINE FURTHER ENHANCES THE QUALITY OF THE FERRARI MOTOR MOWERS, PROVIDING THE OPERATOR WITH A SERIES OF TANGIBLE ADVANTAGES.





RELIABLE





Maintenance-free hydraulic clutch.

Practically unlimited duration even if stressed with alternating movement attachments or with high inertia.



No overheating even if stressed for a long time.

No drop in performance at any operating temperature.



COMFORT

Gentle and progressive engagement of the clutch lever, as well as minimal force required to keep the safety lever pressed.

Elimination of preliminary action for engine start-up.



SAFETY

Immediate machine and attachment shutdown if the handlebar is released. However, the engine continues to run.

Dual desmodromic system to prevent work from being resumed accidentally.



WARRANTY

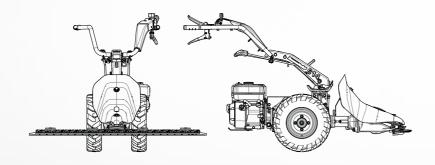
Extended to 5 years on the entire PowerSafe® clutch unit.

FERRARI

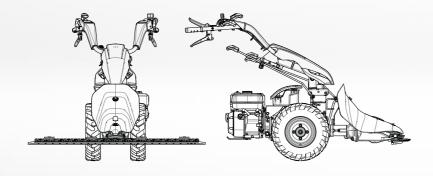
RANGE

8 MODELS, AVAILABLE WITH MECHANICAL OR HYDROSTATIC TRANSMISSION, GASOLINE OR DIESEL ENGINES, FOR A TOTAL OF 26 DIFFERENT VERSIONS, EACH OF WHICH DESIGNED AND BUILT TO SATISFY THE PRECISE REQUIREMENTS OF OUR CUSTOMERS.

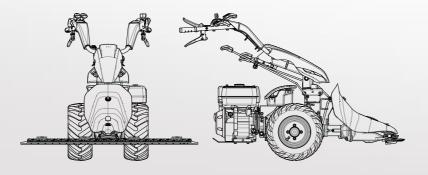




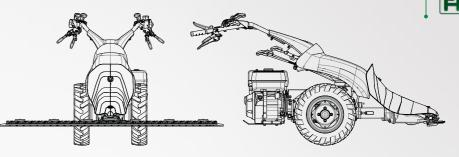




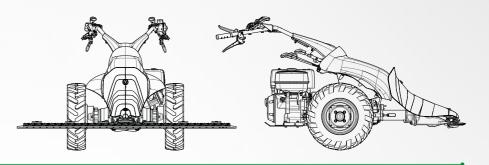




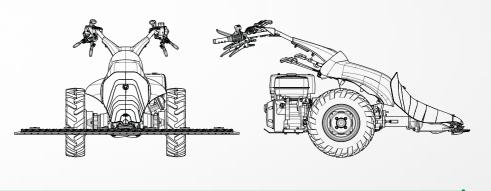




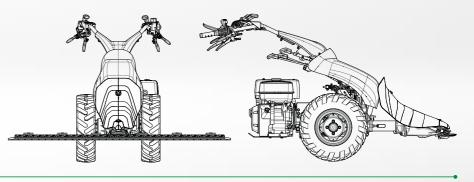




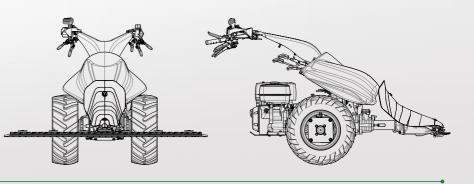
















GEARBOX

1 forward + 1 reverse speeds

QUICK REVERSER

to change the forwarding direction

POWERSAFE® CLUTCH

with multiple discs in oil bath

INDEPENDENT PTO

with engagement in oil bath

ALU PROTECTIONS

on the wheel hubs

HANDLEBAR mounted on silent-blocks, adjustable in height and sideways

SAFETY DEVICES

complying with the applicable regulations

FERRARI ATTACHMENTS WHICH CAN BE

MOUNTED: cutter bar, snow blade

GEARBOX

3 forward + 3 reverse speeds

QUICK REVERSER

to change the forwarding direction

POWERSAFE® CLUTCH

with multiple discs in oil bath

INDEPENDENT PTO

with engagement in oil bath

ALU PROTECTIONS

on the wheel hubs

HANDLEBAR mounted on silent-blocks, adjustable in height and sideways

SAFETY DEVICES

complying with the applicable regulations

FERRARI ATTACHMENTS WHICH CAN BE

MOUNTED: cutter bar, lawn mower, snow blade.

Engine	Fuel	Starter	Power kW/HP
HONDA GP160 V	Gasoline	Recoil	3,6 / 4,8

Engine	Fuel	Starter	Power kW/HP			
HONDA GP160 V	Gasoline	Recoil	3,6 / 4,8			
HONDA GX200 V	Gasoline	Recoil	4,1 / 5,5			
HONDA GX270 V	Gasoline	Recoil	6,3 / 8,6			





GEARBOX

3 forward + 3 reverse speeds

QUICK REVERSER

to change the forwarding direction

DIFFERENTIAL

with lock

POWERSAFE® CLUTCH

with multiple discs in oil bath

INDEPENDENT PTO

with engagement in oil bath

ALU PROTECTIONS

on the wheel hubs

HANDLEBAR mounted on silent-blocks, adjustable in height and sideways

SAFETY DEVICES

complying with the applicable regulations

FERRARI ATTACHMENTS WHICH CAN BE MOUNTED: cutter bar, lawn mower,

snow blade.

Engine	Fuel	Starter	Power kW/HP
HONDA GP160 V	Gasoline	Recoil	3,6 / 4,8
HONDA GX270 V	Gasoline	Recoil	6,3 / 8,6

GEARBOX

3 forward + 3 reverse speeds

QUICK REVERSER

to change the forwarding direction

DIFFERENTIAL

with lock

POWERSAFE® CLUTCH

with multiple discs in oil bath

INDEPENDENT PTO

with engagement in oil bath

INDEPENDENT WORKING BRAKES

on the two wheels

PARKING BRAKE

HANDLEBAR mounted on silent-blocks, adjustable in height and sideways

SAFETY DEVICES

complying with the applicable regulations

FERRARI ATTACHMENTS WHICH CAN BE

MOUNTED: cutter bar, lawn mower, heavy duty mower, BladeRunner, RollerBlade, snow blade and turbine snow thrower, sweeper.

Engine	Fuel	Starter	Power kW/HP			
HONDA GX270 V	Gasoline	Recoil	6,3 / 8,6			
KOHLER KD350 V	Diesel	Recoil	5,5 / 7,5			



GRAPH OF THE SPEEDS IN KM/H WITH WHEELS 5.0/10

THE SPEED

GEARBOX

3 forward + 3 reverse speeds

CAST-IRON

reinforced gearbox

QUICK REVERSER

to change the forwarding direction

POWERSAFE® CLUTCH

with multiple discs in oil bath

INDEPENDENT PTO

with engagement in oil bath

STEERING CLUTCH/BRAKE ASSEMBLY

on the two wheels

REDUCTION UNIT in oil bath on the two wheels

PARKING BRAKE

HANDLEBAR mounted on silent-blocks, adjustable in height and sideways

SAFETY DEVICES

complying with the applicable regulations

FERRARI ATTACHMENTS WHICH CAN BE

MOUNTED: cutter bar, lawn mower, heavy duty mower, BladeRunner, RollerBlade, snow blade and turbine snow thrower, sweeper.

Engine	Fuel	Starter	Power kW/HP		
HONDA GX340 V ALPS *	Gasoline	Recoil	8 / 10,7		
YANMAR L100V	Diesel	Recoil	6,8 / 9,1		

* Recommended for use on steep slopes

GEARBOX

3 forward + 3 reverse speeds

CAST-IRON

reinforced gearbox

QUICK REVERSER

Hydromechanical EasyDrive®

POWERSAFE® CLUTCH

with multiple discs in oil bath

INDEPENDENT PTO

with engagement in oil bath

STEERING CLUTCH/BRAKE ASSEMBLY

on the two wheels

REDUCTION UNIT in oil bath on the two

wheels

AUTOMATIC PARKING BRAKE

Auto-hold type

HANDLEBAR mounted on silent-blocks, adjustable in height and sideways

530_s

SAFETY DEVICES

complying with the applicable regulations

FERRARI ATTACHMENTS WHICH CAN BE

MOUNTED: cutter bar, lawn mower, heavy duty mower, BladeRunner, RollerBlade, snow blade and turbine snow thrower, sweeper.

Engine	Fuel	Starter	Power kW/HP			
HONDA GX340 V ALPS *	Gasoline	Recoil	8 / 10,7			
YANMAR L100V	Diesel	Recoil	6,8 / 9,1			

* Recommended for use on steep slopes



GRAPH OF THE SPEEDS IN KM/H WITH WHEELS 5.0/10

HYDROSTATIC TRANSMISSION that can be adjusted continuously with 2 speed ranges

FORWARDING CONTROL by an EasyGrip lever or an EasyRider rotating knob

POWERSAFE® CLUTCH with multiple discs in oil bath

DIFFERENTIAL with lock

INDEPENDENT PTO

with engagement in oil bath

INDEPENDENT WORKING BRAKES on the two wheels

PARKING BRAKE

HANDLEBAR mounted on silent-blocks, adjustable in height and sideways

SAFETY DEVICES

complying with the applicable regulations

FERRARI ATTACHMENTS WHICH CAN BE MOUNTED: cutter bar, lawn mower, heavy duty mower, BladeRunner, RollerBlade, snow blade and turbine snow thrower, sweeper.

Engine	Fuel	Starter	Power kW/HP
HONDA GX340 V	Gasoline	Recoil	8 / 10,7
HONDA GX340 V ALPS *	Gasoline	Recoil	8 / 10,7
KOHLER KD350 V	Diesel	Recoil	5,5 / 7,5
YANMAR L100V	Diesel	Recoil	6,8 / 9,1

^{*} Recommended for use on steep slopes

HYDROSTATIC TRANSMISSION that can be adjusted continuously with 2 speed ranges

FORWARDING CONTROL by an EasyGrip lever or an EasyRider rotating knob

POWERSAFE® CLUTCH with multiple discs in oil bath

INDEPENDENT PTO with engagement in oil bath

STEERING CLUTCH/BRAKE ASSEMBLY on the two wheels

REDUCTION UNIT in oil bath on the two wheels

AUTOMATIC PARKING BRAKE Auto-hold type

IMPLEMENT QUICK HITCH serial

HANDLEBAR mounted on silent-blocks, adjustable in height and sideways

560 HY WS

SAFETY DEVICES

complying with the applicable regulations

FERRARI ATTACHMENTS WHICH CAN BE MOUNTED: cutter bar, lawn mower, heavy duty mower, BladeRunner, RollerBlade, snow blade, sweeper.

Engine	Fuel	Starter	Power kW/HP		
HONDA GX390 V ALPS*	Gasoline	Recoil	8,7 / 11,7		
BRIGGS&STRATTON 16HP V VANGUARD	Gasoline	Recoil	11,9 / 16		
YANMAR L100V	Diesel	Recoil	6,8 / 9,1		

^{*} Recommended for use on steep slopes



THE HYDROSTATIC TRANSMISSION THAT CAN BE ADJUSTED CONTINUOUSLY TOGETHER WITH THE POWERSAFE® HYDRAULIC CLUTCH ENABLED US TO CREATE A SERIES OF EXCLUSIVE PROFESSIONAL MOTOR MOWERS, ONE-OF-A-KIND ON THE MARKET.



TRANSMISSION:

The compact hydrostatic pump-engine unit is made of light alloy, so that the motor mowers can be easily manoeuvred, and positioned on the gearbox. Characterised by a high pressure circuit which is separate from the one of the PowerSafe® clutch, the unit is fitted with an axial-centrifugal fan to cool the hydrostatic unit.

The movement transmission among the hydrostatic unit, the engine and the gearbox is by means of cylindrical gears in oil bath with straight and helical teeth.

The automatic parking brake (Auto-hold), serial on 560 HY WS PowerSafe®, locks the machine in position at the grip limit even with the engine switched off, while a manual release mechanism protected by a safety lock to prevent accidental triggering allows hand pushing to be carried out.





FORWARDING CONTROL:

• EASYGRIP

The "EasyGrip" lever control guarantees a high operating comfort especially for those operations requiring frequent direction changes, such as greens maintenance and typical uses in municipalities.



• EASYRIDER

The "EasyRider" forwarding control by rotating knob, motorcycle type, allows the operator to control the forwarding movement, holding the handlebar with the right hand. This allows to better control the unit in deep slopes, such as cutting on hilly grounds.



For both forwarding controls, a notch sector allows the operator to easily and repeatedly fix the position of the lever or of the knob. A central area without notches lets the lever or the knob to be positioned as desired, so that the machine can operate at a very slow speed.



ATTACHMENTS

FERRARI MOTOR MOWERS POWERSAFE® CAN BE USED IN SEVERAL TYPES OF JOBS, IN ADDITION TO CLASSIC GRASS MOWING. THE SOLID, COMPACT AND YET LIGHTWEIGHT STRUCTURE ALLOWS THEM TO BE EASILY MANOEUVRED ON ANY TYPE OF TERRAIN, EVEN ON STEEP SLOPES.

THEWIDE RANGE OF PROFESSIONAL AND 'TOP QUALITY' ATTACHMENTS MAKES FERRARI MOTOR MOWERS POWERSAFE® INDISPENSABLE MACHINES FOR ALL SEASONS.





CUTTER BAR LASER



USE

Mowing grass and fodder. Anti-clogging bar recommended for tenacious and thin grass, typical of mountain pastures or lawns. Suitable for any type of terrain where no swath must be formed.

AVAILABLE VERSIONS

Cutting width: 80 - 100 - 115 - 135 - 155 cm. Transmission in oil bath required.

TECHNICAL FEATURE

- Skids to adjust the cutting height (approximately 20 to 80 mm)
- High-strength tempered steel tunnel moulded tooth
- Cylindrical nailing of blades for enhanced cutting reliability and quality
- Full thickness screws in the blade base in alloy and tempered steel
- Blade coupling with reinforced tempered steel connectiono
- Rounded edged cutter bar to prevent damage in case of shocks

CUTTER BAR WITH MIDDLE CUT FINGERS



USE

Mowing grass and fodder. Recommended for consistent grass and haymaking with subsequent formation of swath by two conveyors. It makes use of classical sharp teeth with upper feather key to support the stem to be cut.

AVAILABLE VERSIONS

Cutting width: 115 - 145 cm. Transmission in oil bath required.

TECHNICAL FEATURE

- Classical sharp teeth with upper feather key
- Skids to adjust the cutting height (approximately 20 to 50 mm)
- Tempered tunnel moulded tooth with steel insert
- Cylindrical nailing of blades for enhanced cutting reliability and quality
- Full thickness screws in the blade base in alloy and tempere steel
- Blade coupling with reinforced tempered steel connection

CUTTER BAR DUPLEX



USE

Mowing grass and fodder. Dual alternative movement bar: blade and comb move in opposite direction thus eliminating vibrations. Effective in any condition of use, it can also work at high speeds while keeping the cutting quality constant.

AVAILABLE VERSIONS

Cutting width: 120 - 150 - 180 cm.

Transmission in oil bath with double movement required.

TECHNICAL FEATURE

- Self-adjusting elastic blade holders with constant pressure and without need for manual adjustment by the operator
- Classical sharp teeth with upper feather key
- Skids to adjust the cutting height (approximately 20 to 50 mm)
- Tempered tunnel moulded tooth with steel insert
- Cylindrical nailing of blades for enhanced cutting reliability and quality
- Full thickness screws in the blade base in alloy and tempered steel
- Blade coupling with reinforced tempered steel connection

CUTTER BAR DUAL LASER



USE

Mowing grass and fodder. Dual alternative movement bar for absolute operating comfort: blade and comb move in opposite direction thus eliminating vibrations. Effective on all types of ground, it can be used at high speeds.

AVAILABLE VERSIONS

Cutting width: 130 - 170 cm.

Transmission in oil bath with double movement required.

TECHNICAL FEATURE

- Fixed blade holders
- Skids to adjust the cutting height (approximately 20 to 80 mm)
- High-strength tempered steel tunnel moulded tooth
- Cylindrical nailing of blades for enhanced cutting reliability and quality
- Full thickness screws in the blade base in alloy and tempered steel
- Blade coupling with reinforced tempered steel connection
- Rounded edged cutter bar to prevent damage in case of shocks



CUTTER BAR DUAL LASER ELASTO

LAWN MOWER



Mowing grass and fodder. Ultra professional dual alternative movement

direction thus eliminating vibrations. Equipped with self-adjusting elastic

bar for absolute operating comfort: blade and comb move in opposite

blade holders, it is effective on all types of ground and can be used at

USE

Grass cutting with collection in green areas, private and public parks, gardens and sports grounds.

AVAILABLE VERSIONS

USE

high speeds.

Cutting width: 130 - 170 - 210 cm.

Transmission in oil bath with double movement required.

TECHNICAL FEATURES

- Self-adjusting elastic blade holders equipped with "flaps" to further improve the outflow of the mowed grass
- Skids to adjust the cutting height (approximately 20 to 80 mm)
- High-strength tempered steel tunnel moulded tooth
- Cylindrical nailing of blades for enhanced cutting reliability and quality
- Full thickness screws in the blade base in alloy and tempered
- Blade coupling with reinforced tempered steel connection
- Rounded edged cutter bar to prevent damage in case of shocks

AVAILABLE VERSIONS

56 cm single-blade - 100 cm with two blades

TECHNICAL FEATURES

- Cutting width: 56 cm (single-blade) 100 cm (with two blades)
- Minimum power required*: 3,6 kW (56-cm lawn mower) 7,5 kW (100-cm lawn mower)
- Transmission with gears in oil bath
- Anti-dragging free wheel (for 100-cm lawn mower only) and automatic blade brake, according to the EN 12733 regulation
- Pivoting blades (for 100-cm lawn mower only)
- Adjustable front wheels for the horizontal adjustment of the cutting unit (for 100-cm lawn mower only)
- Adjustable cutting height (for 100-cm lawn mower only)
- Grass catcher: capacity 60 I (56-cm lawn mower)
 160 I (100-cm lawn mower)

* data are approximate and refer to standard working conditions

HEAVY DUTY MOWER



USE

Cutting and shredding of grass, bushes on green areas, rough grounds, undergrowth, uncultivated or industrial areas with discharge on the ground.

HEAVY DUTY MOWER BLADERUNNER



USE

Implement to eliminate pruning residues or to control inter-rows weeds, heavy duty maintenance and clean-up from brambles, bushes and underbrush of uncultivated lands, forest undergrowth and rural parks.

AVAILABLE VERSIONS

Cutting width: 60 - 75 - 90 - 110 cm.

TECHNICAL FEATURES

- Single-blade heavy duty mower
- Cutting width: 80 cm
- Minimum power required*: 7 kW
- Automatic blade brake according to the EN 12733 regulation and anti-dragging free wheel
- Transmission with gears in oil bath
- Swinging axle
- Front and adjustable pivoting wheels for the horizontal adjustment of the cutting unit
- Adjustable cutting height

* data are approximate and refer to standard working conditions

TECHNICAL FEATURES

- Single-rotor heavy duty mower with mobile Y-blades
- Minimum power required*: 5 kW (60 cm) 6 kW (75 cm) 7,5 kW (90 cm) 9,5 kW (110 cm)
- Automatic blade brake according to the EN 12733 regulation and anti-dragging free wheel
- Main transmission with gears in oil bath and lateral transmission with belts
- Mobile front opening with canvas and protection bar
- Front pivoting wheels: they can be locked when working on slopes (for 90 and 110 cm models only)
- Adjustable cutting height
- Optional: lawn mowing blade kit, rear anti-scalp roller, 14-kg weight

* data are approximate and refer to standard working conditions



HEAVY DUTY MOWER SNOW BLADE ROLLERBLADE



USE

Implement to eliminate pruning residues or to control inter-rows weeds, heavy duty maintenance and clean-up from brambles, bushes and underbrush of uncultivated lands, forest undergrowth and rural parks also on slopes.

AVAILABLE VERSIONS

Cutting width: 75 - 90 cm.

TECHNICAL FEATURES

- Single-rotor heavy duty mower with mobile Y-blades
- Minimum power required*: 6 kW (75 cm) 7,5 kW (90 cm)
- Automatic blade brake according to the EN 12733 regulation and anti-dragging free wheel
- Main transmission with gears in oil bath and lateral transmission with belts
- Front opening protected by mobile steel flaps
- Standard rear anti-scalp roller
- Adjustable cutting height
- Optional: lawn mowing blade kit

* data are approximate and refer to standard working conditions



USE

Snow removal from any surface, gravel or sand handling.

TECHNICAL FEATURES

- Working width: 100 cm
- Steel structure
- Curved shape to facilitate the rolling of the snow
- Sideways adjustable, directly from the operator's seat
- Adjustable height above the ground
- Optional: 9-kg weight



USE

Snow removal from driveways, pavements and parking lots with collection and throw of dry, wet or frozen snow.

AVAILABLE VERSIONS

Working width: 60 - 70 cm.

TECHNICAL FEATURES

- Minimum power required*: 6,3 kW
- Transmission with gears in oil bath and cast iron housing
- Duct made of stainless steel and pivoting by 180° directly from the operator's seat
- Adjustable skids to set the ground clearance
- Safety pins to prevent damage to the impellers in case of impact
- Optional: balancing weight

* data are approximate and refer to standard working conditions





USE

Snow removal and cleaning of driveways, pavements, parking lots

AVAILABLE VERSIONS

Working width: 80 - 100 cm.

TECHNICAL FEATURES

- Minimum power required*: 6,3 kW
- Transmission with gears in oil bath and cast iron housing
- Brush: nylon or nylon and steel (for 100-cm model only)
- Sideways adjustable, directly from the operator's seat
- Adjustable cleaning height

* data are approximate and refer to standard working conditions

FERRARI

WHEELS



USE

Pneumatic or metal wheels with different profiles for various types of applications in agriculture, greens maintenance or haymaking.

AVAILABLE VERSIONS

With profil: Tractor - Lug Tyre - Terra Tyre - Garden - Super bite

TECHNICAL FEATURES

- Tractor: agricultural use. The clawed profile also allows a good grip on hard and soft grounds.
- Lug Tyre: agricultural use. The clawed profile allows a good grip but with less soil compaction.
- Terra Tyre: used for greens maintenance and haymaking. The widened profile allows greater flotation and minimum soil compaction.
- Garden: used for greens maintenance on quality surfaces. The low compaction profile protects the lawn.
- Super bite: metal wheels especially suitable for mowing on sloping terrain. Combined with 4.00-8 or 5.0-10 pneumatic wheels, they enhance both the traction and the side stability of the machine.

CLAWED WHEELS



USE

Steel wheels suitable for mowing on very steep slopes and in extreme conditions. The tread lugs penetrate the soil, considerably increasing both the traction and the side stability of the machine.

AVAILABLE VERSIONS

3x300 - 4x400

TECHNICAL FEATURES

- 3x300: 8 rows of 3 claws. Diameter 500 mm, width 290 mm
- 4x400: 7 rows of 4 claws. Diameter 525 mm, width 370 mm

LUBRICANTS



USE

The original PowerLube lubricants are the only ones that guarantee both the hydraulic and mechanical components of the FERRARI motor mowers PowerSafe® function properly and, at the same time, ensuring their perfect efficiency over time.

AVAILABLE VERSIONS

Hydromechanical transmission lubricant - Hydrostatic transmission and engine lubricant

TECHNICAL FEATURES

- High quality synthetic bases and raw materials
- Formulated specifically for FERRARI motor mowers

ALPS ENGINES



USF

ALPS gasoline engines, developed in collaboration with Honda, have innovative technical features for working with the utmost regularity on slopes of 60%.

TECHNICAL FEATURES

- A one-way valve built into the cylinder head improves oil flow, thus ensuring excellent engine lubrication even when used on a slope.
- The fuel pump is positioned so that it cannot be accidentally damaged; this ensures a good flow of fuel.



TECHNICAL FEATURES

				Power		Speeds	Quick					Reduction		
	Engine	Fuel	Starter	kW/HP	Transmission	FWD+REV	reverser	Clutch	Differential	PT0	Brakes	units	Handlebar	Safety devices
514 PowerSafe*	HONDA GP160 V	Gasoline	Recoil	3,6 / 4,8	Mechanical, with gears and worm screw in oil bath	1+1	Yes, with mechanical control	PowerSafe®, hydraulic with manual control	No	Independent from gearbox. At 990 rpm with engagement in oil bath	No	No	Mounted on silent- blocks, adjustable in height and sideways	In compliance with the EN 12733 regulation
515 PowerSafe*	HONDA GP160 V	Gasoline	Recoil	3,6 / 4,8		3+3	Yes, with mechanical control on the handlebar			Independent from gearbox. At 990 rpm with engagement in oil bath	No	No	Mounted on silent- blocks, adjustable in height and sideways	In compliance with the EN 12733 regulation
	HONDA GX200 V	Gasoline	Recoil	4,1 / 5,5	Mechanical, with gears and worm screw in oil bath				No					
	HONDA GX270 V	Gasoline	Recoil	6,3 / 8,6										
518	HONDA GP160 V	Gasoline	Recoil	3,6 / 4,8	Mechanical, with gears and worm	3+3	Yes, with mechanical	PowerSafe®, hydraulic with	With lock	Independent from gearbox. At 990 rpm	No	No	Mounted on silent- blocks, adjustable	In compliance
PowerSafe*	HONDA GX270 V	Gasoline	Recoil	6,3 / 8,6	screw in oil bath	3+3	control on the handlebar	manual control	WILLIOUR	with engagement in oil bath	No	No	in height and sideways	with the EN 12733 regulation
530	HONDA GX270 V	Gasoline	Recoil	6,3 / 8,6	Mechanical, with gears and worm	3+3	Yes, with mechanical	PowerSafe®, hydraulic with manual control	With lock	Independent from gearbox. At 990 rpm with engagement in oil bath	Independent work brakes on the two wheels and parking brake	No	Mounted on silent- blocks, adjustable in height and sideways	In compliance with the EN 12733 regulation
PowerSafe ⁶	KOHLER KD350 V	Diesel	Recoil	5,5 / 7,5	screw in oil bath		control on the handlebar							
530 s	HONDA GX340 V ALPS	Gasoline	Recoil	8 / 10,7	Mechanical, with gears and worm screw in oil bath.	3+3	Yes, with mechanical control on the handlebar	PowerSafe®, hydraulic with manual control	Steering clutches combined with brakes	Independent from gearbox. At 990 rpm with engagement in oil bath	Steering clutch/ brake assembly on the two wheels and parking brake	In oil bath on both wheels	Mounted on silent- blocks, adjustable in height and sideways	In compliance with the EN 12733 regulation
PowerSafe*	YANMAR L100V	Diesel	Recoil	6,8 / 9,1	Cast-iron reinforced gearbox									
530 s	HONDA GX340 V ALPS	Gasoline	Recoil	8 / 10,7	Mechanical, with gears and worm screw in oil bath.	3+3	Yes, with hydro- mechanical control on the handlebar	PowerSafe®, hydraulic with manual control	Steering clutches combined with brakes	Independent from gearbox. At 990 rpm with engagement in oil bath	Steering clutch/ brake assembly on the two wheels and automatic parking brake	In oil bath on both wheels	Mounted on silent- blocks, adjustable in height and sideways	In compliance with the EN 12733 regulation
PowerSafe* EasyDrive*	YANMAR L100V	Diesel	Recoil	6,8 / 9,1	Cast-iron reinforced gearbox									
	HONDA GX340 V	Gasoline	Recoil	8 / 10,7				PowerSafe®,	With lock	Independent from gearbox. At 990 rpm				In compliance with the EN 12733 regulation
535 _{HY}	HONDA GX340 V ALPS	Gasoline	Recoil	8 / 10,7	Hydrostatic with final worm screw	2-speed ranges (slow/fast) in both	Yes, by				Independent work brakes on the two		Mounted on silent- blocks, adjustable	
PowerSafe*	KOHLER KD350 V	Diesel	Recoil	5,5 / 7,5	reduction in oil bath	FWD and REV	hydrostatić unit	hydraulic with manual control	THAT IVOR	with engagement in oil bath	wheels and parking brake	No	in height and sideways	
	YANMAR L100V	Diesel	Recoil	6,8 / 9,1										
	HONDA GX390 V ALPS	Gasoline	Recoil	8,7 / 11,7			Yes, by hydrostatic unit	PowerSafe®, hydraulic with manual control	with clutches in oil bath	Independent from gearbox. At 990 rpm with engagement in oil bath	Steering clutch/brake assembly on the two wheels and automatic parking brake	In oil bath on both wheels		
560 HY PowerSafe*	BRIGGS&STRATTON 16 HP V VANGUARD	Gasoline	Recoil	11,9 / 16	Hydrostatic with final worm screw reduction in oil bath	2-speed ranges (slow/fast) in both FWD and REV							Mounted on silent- blocks, adjustable in height and sideways	In compliance with the EN 12733 regulation
	YANMAR L100V	Diesel	Recoil	6,8 / 9,1										

30





SPARE PARTS

A complete range of original spare parts, guaranteed directly by the manufacturer.



ACCICTANCI

A team of specialists, well prepared and available to assure an efficient and resolving service.



WARRANTY

A precise certainty for the customer's satisfaction: 2-year warranty included in the price.



LUBRICANTS

We recommend to use the original PowerLube lubricants.



FINANCIAL SERVICES

Financial solutions to meet the credit requirements.



M A D E I N I T A L Y